

Impacts of the Atlantic Multidecadal Variability on the tropical climate and tropical cyclone activity



Y. Ruprich-Robert^{1,2,3} (yohan.ruprich@bsc.es), H. Murakami², T. Delworth², R. Msadek⁴

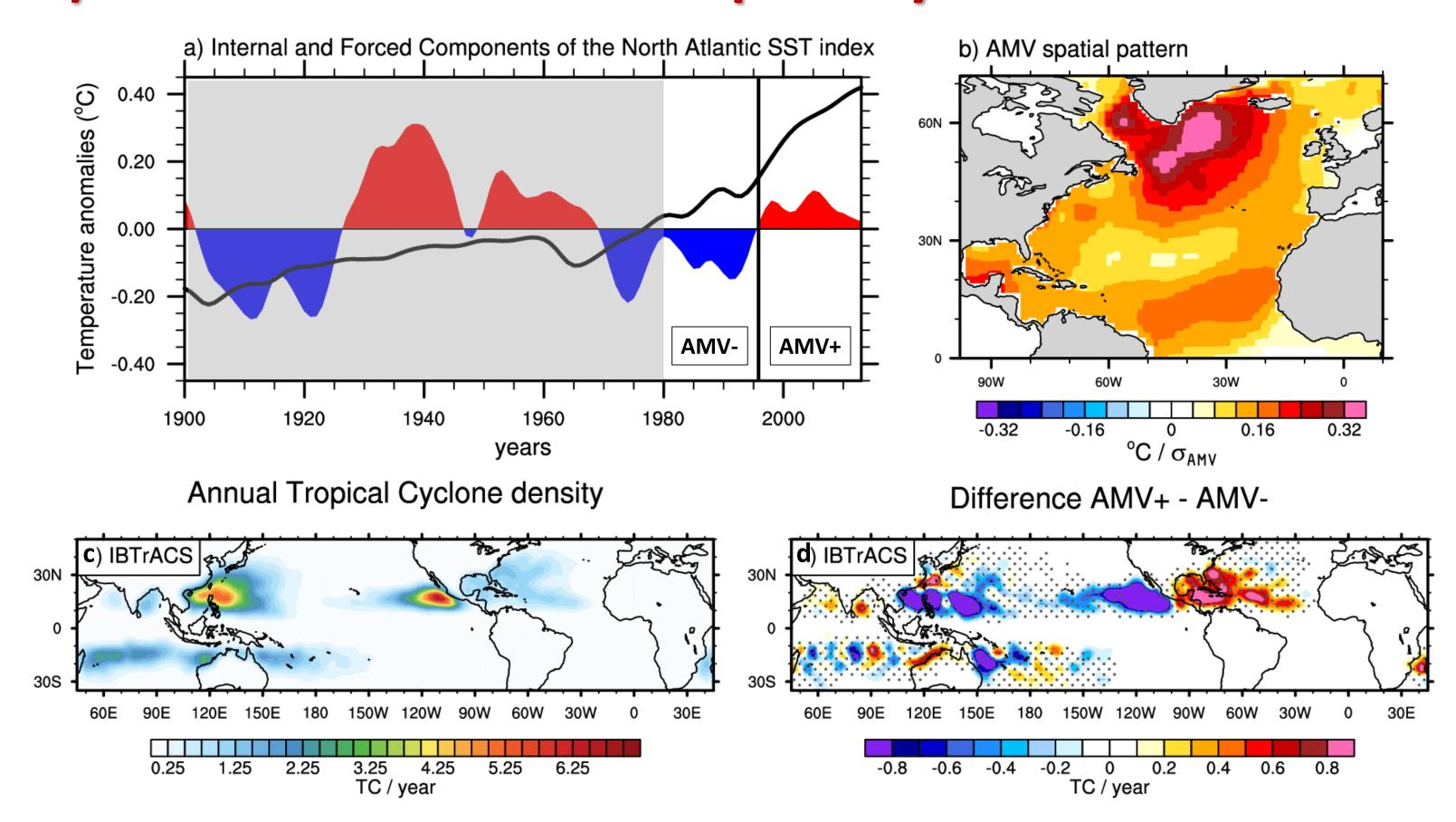
¹ BSC, ² GFDL-NOAA, ³ Princeton University, ⁴ Cerfacs



Introduction: The impacts of the Atlantic Multidecadal Variability (AMV) on the tropical climate and tropical cyclones are investigated using observation datasets and the GFDL-FLOR Coupled Global Climate Model (FLOR) in which the North Atlantic sea surface temperature (SST) is restored to observed AMV anomalies. In response to an AMV warming, the model simulates a Walker Circulation decrease and a cooling over Tropical Pacific, which are driving an increase of the Atlantic Tropical Cyclone activity and a decrease of the Pacific Tropical Cyclone activity of about 30% compared to an AMV cooling.

Model: FLOR is a coupled climate model of ~1° oceanic resolution and ~50km atmospheric resolution. In addition of the freely integrated version of FLOR, a surface flux adjusted version is used, called FLOR-FA. In the latter, surface fluxes of fresh water, momentum, and heat strongly reduced the SST model biases.

1) Observed AMV and Tropical Cyclones modulation



(a) Internal (red and blue) versus external (black) components of the observed North Atlantic SST decadal variability following Ting et al. (2009) definition. (b) Regression map of the observed annual mean SST (ERSSTv3; Smith et al. 2008) on the internal component of the North Atlantic SST index (i.e., the AMV index). (c) Annual climatology of Tropical Cyclone density from IBTrACS (Knapp et al. 2010) computed over the 1980-2011 period. (d) Tropical Cyclone density difference between the AMV+ and AMV- periods shown on (a). Stippling indicate non-significant differences.

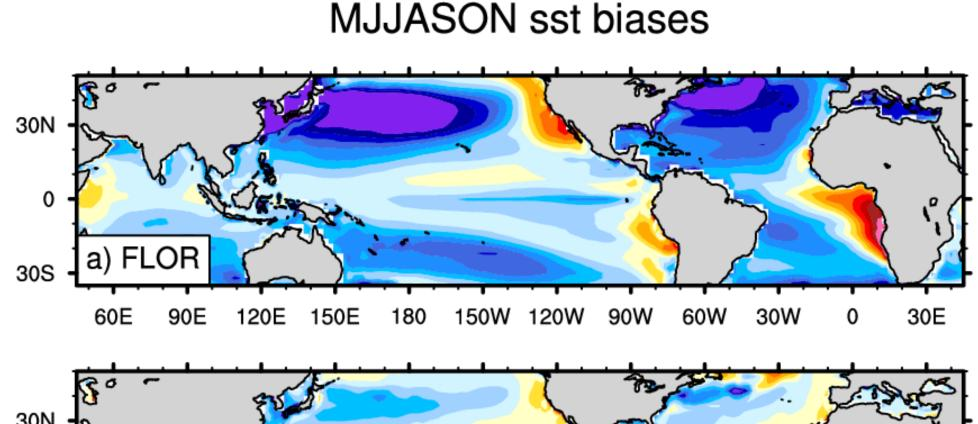
Question: What is the role of AMV in the observed Tropical Cyclone modulation?

2) Experimental protocol

FLOR's North Atlantic SSTs restored to the fixed **observed AMV anomalies**: AMV+ and AMV-

- ➤ 10yr long ensemble experiments of 50 members
- ➤ Free ocean-atmosphere interactions outside North Atlantic → allows Pacific adjustment

3) Model mean biases



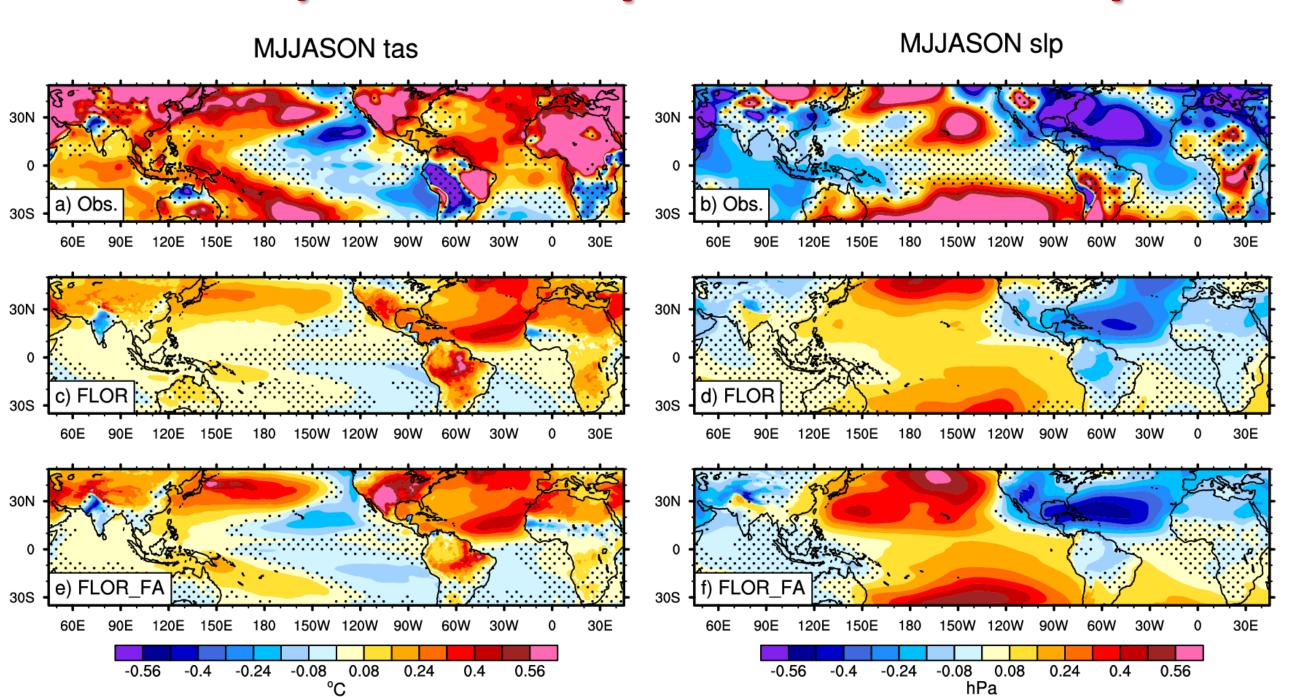
Climatological SST differences between (a) FLOR and ERSSTv3 and (b) FLOR-FA and ERSSTv3 for the May to November season (MJJASON). As expected, the surface flux adjustment in FLOR-FA strongly reduces the mean SST bias of FLOR.

In conclusion, an AMV warming:

- > decreases the Walker Circulation and cools the Tropical Pacific
- > favors TCs over Atlantic due to warmer SST and decreased wind shear
- > inhibits TCs over Pacific due to increased wind shear and decreased vorticity

Needs to correct the mean SST bias to simulate the observed signal

4) Mean Tropical Climate response to AMV

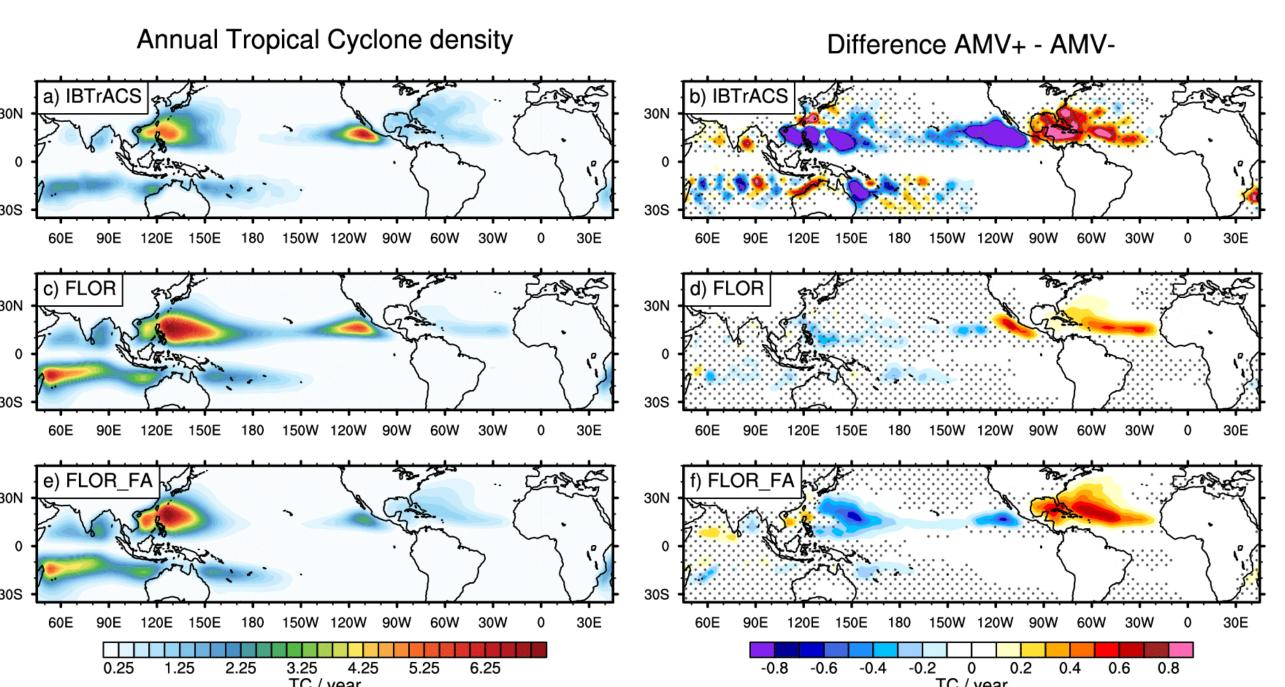


Observed 2-meter air temperature (a) and sea level pressure (b) differences between the AMV+ and AMV- period (cf. Figure 1a) over the May to November season. Observation are an averaged of 3 datasets: ERA-Interim (Dee et al. 2011), MERRA (Rienecker et al. 2011), and JRA (Kobayashi et al. 2015).

Differences of 2-meter air temperature (c) and sea level pressure (d) between the 10-year averaged ensemble mean of the AMV+ and AMV- experiments of FLOR.

(e, f) same as (c, d) but for FLOR-FA.

5) Tropical Cyclone response to AMV

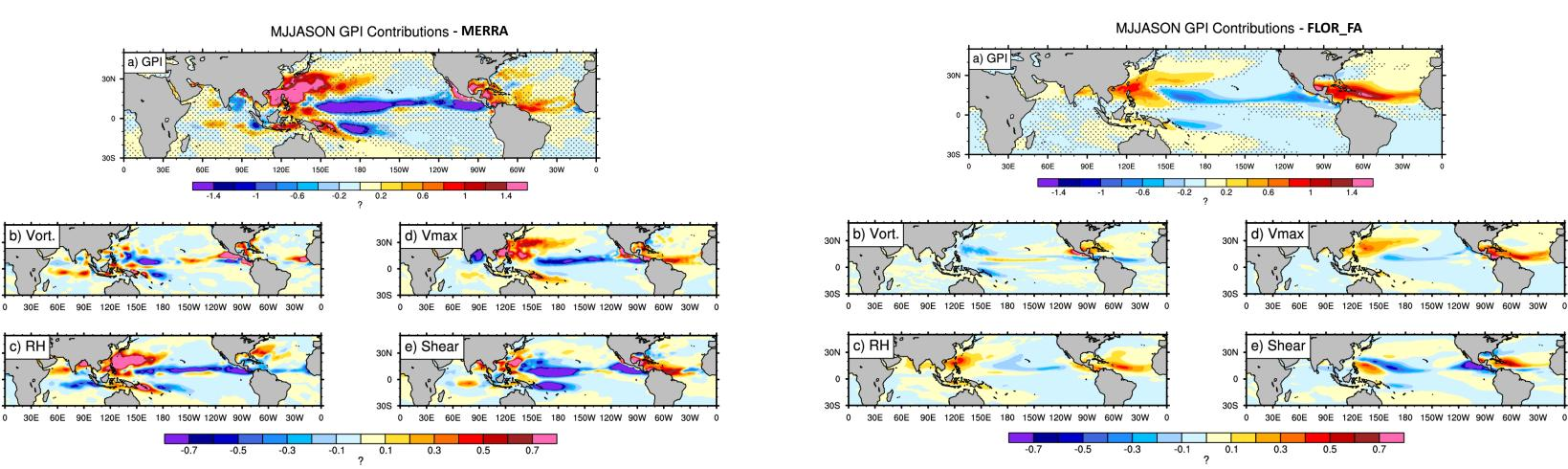


(a) Annual climatology of Tropical Cyclone density from IBTrACS computed over the 1980-2011 period.
(b) Observed Tropical Cyclone density difference between the AMV+ and AMV- periods.

(c) Annual climatology of Tropical Cyclone density from FLOR. (d) 10-year averaged ensemble mean Tropical Cyclone density differences between the AMV+ and AMV-experiments of FLOR.

(e, f) same as (c, d) but for FLOR-FA.

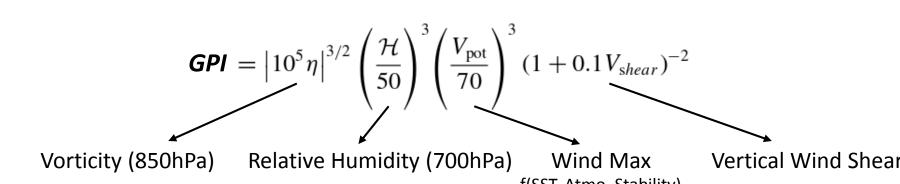
6) Mechanisms



Observed (**top left**) and simulated by FLOR-FA (**top right**) Genesis Potential Index difference between AMV+ and AMV-, along with the respective contributions from low-troposphere vorticity, relative humidity, wind maximal potential, and vertical wind shear. (GPI units is arbitrary, it should be scaled with the Tropical Cyclone Genesis number estimated through a tracking algorithm).

GPI = Genesis Potential Index (e.g., Camargo et al. 2007)

→ empirical formula to estimate large scale background impacts on TC formation



-3.5 -2.5 -1.5 -0.5 0.5 1.5 2.5 3.5 °C

Related studies: - Ruprich-Robert, Y., T. Delworth, R. Msadek, F. Castruccio, S. Yeager, and G. Danabasoglu (2018) Impacts of the Atlantic Multidecadal Variability on North American Summer Climate and Heat Wave. J. Clim., doi:10.1175/JCLI-D-17-0270.1

- Ruprich-Robert, Y., R. Msadek, F. Castruccio, T. Delworth, S. Yeager, and D. Danabasoglu (2017) Assessing the climate impacts of the observed Atlantic Multidecadal Variability using the GFDL CM2.1 and NCAR CESM1 Global Coupled Models. J. Clim., doi: 10.1175/JCLI-D-16-0127.1 and R. Msadek (2017) Global impacts of the Atlantic Multidecadal Variability during the boreal winter. Pages Magazine, doi: 10.22498/pages.25.1.7