# **Ensemble of Sea Ice Initial Conditions for Interannual Climate Predictions**



Virginie Guemas<sup>(1,2)</sup>, Francisco J. Doblas-Reyes<sup>(1,3)</sup>, Kristian Mogensen<sup>(4)</sup>, Yongming Tang<sup>(4)</sup>, Sarah Keeley<sup>(4)</sup>



(1) Institut Català de Ciències del Clima, (2) Centre National de Recherches Météorologiques, (3) Institució Catalana de Recerca I Estudis Avançats, (4) European Center for Medium Range Weather Forecasts

## A – Sea Ice Predictability

- > Sea ice area persistence 2-5 months
- Re-emergence up the 15 months (Blanchard-Wrigglesworth et al, 2011) : summer-to-summer (memory in the thickness), winter-to-spring (memory in the SST)
- Summer Arctic sea ice thickness precursor of winter sea ice extent (Chevallier and Salas-Melia, 2012)



Potential for interannual sea ice predictions if sea ice volume properly initialized

## B – Issue : Observational coverage

> Before 1973 :

- Arctic : monthly sea ice extent estimates
- Antarctic : climatologies 1929-1937 & 1947-1962
- From 1973 : quasi weekly estimates of sea ice concentration, US Navy, Canadian, Danish aerial reconnaissance
- From 1978 : 2-day frequency later daily, gridded, 1°, satellite microwave imagery
- First sea ice thickness dataset in 2010 : submarine, ULS
- Need for sea ice reconstruction for 1960-present (CMIP5 target for prediction exercise)

## C – Sea Ice Reconstructions

NEMO3.2 ocean model + LIM2 sea ice model

- Forcings : 1958-2006 DFS4.3 or 1979-2010 ERA-interim
- Nudging : T and S toward ORAS4, timescales = 360 days below 800m, and 10 days above except in the mixed layer, except at the equator (1°S-1°N), SST & SSS restoring (-40W/m2, -150 mm/day/psu)
- Wind perturbations + 5-member ORAS4 - > 5 members for sea ice reconstruction



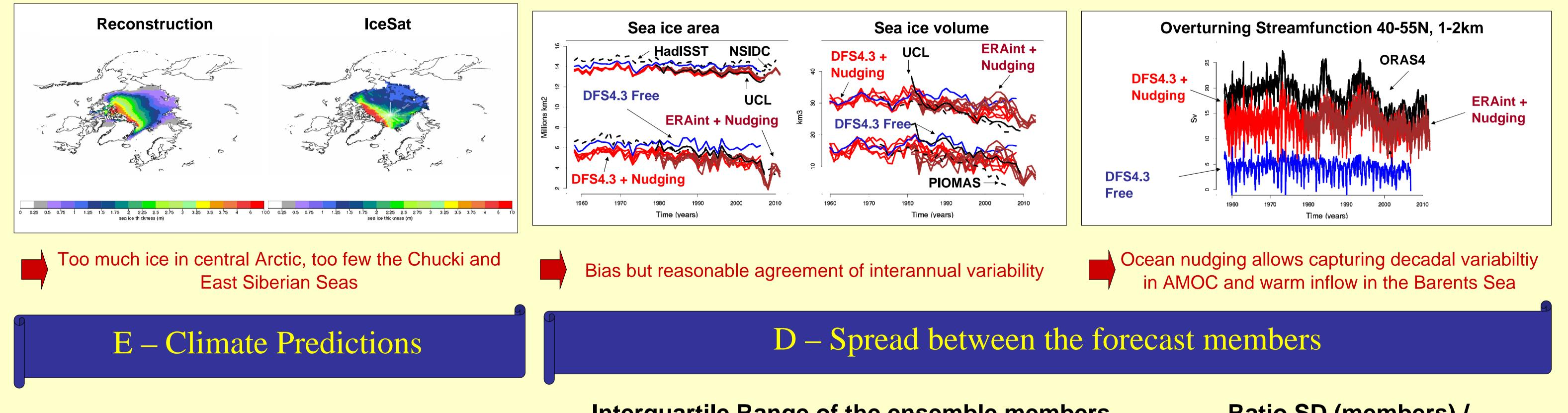
5-member sea ice reconstruction for 1958-2012

## D – Validation of the 5-member sea ice reconstruction

### **October-November Arctic sea thickness**

### March and September Arctic sea ice

### **Atlantic Meridional Overturning Circulation**



Ec-Earth 2.3 ocean-atmosphere coupled climate model

Interguartile Range of the ensemble members around the ensemble-mean

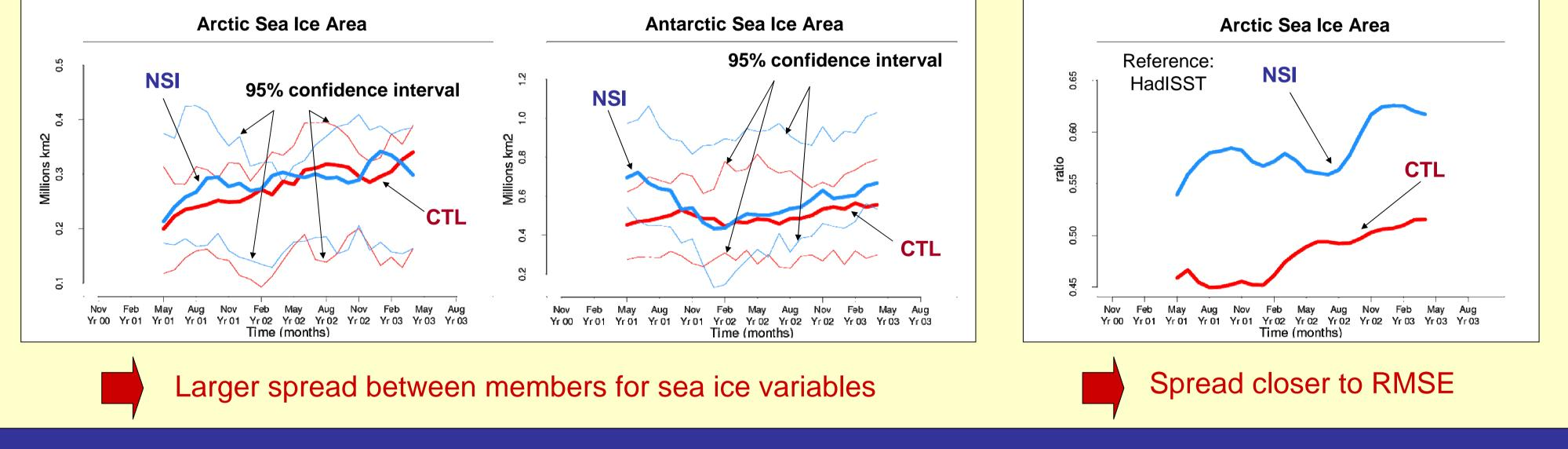
Ratio SD (members) / **RMSE (ensemble-mean)** 

> Initialization every 2 years from 1960 to 2004 + 1965 + 1975 + 1985 + 1995 + 2005 on 1 November = 28 forecasts

Ocean from ORAS4, Atmosphere from ERA40/ERAInt, Sea ice from our 5-member reconstruction, full-field initialization

Sensitivity experiment with New Sea Ice initial conditions = **NSI** is compared to previous CMIP5 contribution = CTL initialized from a NEMO2-LIM2 simulation forced by DFS4.3

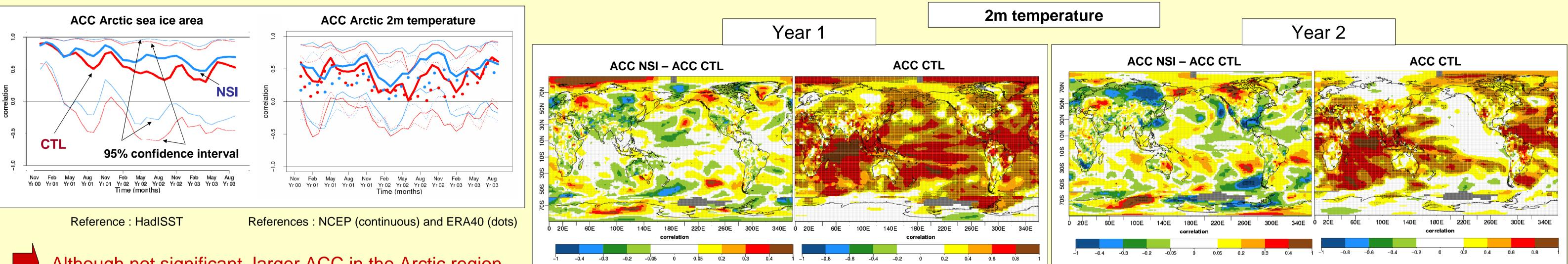
Assessment of the benefits from using our new sea ice initial conditions by comparing NSI to CTL



## E – Forecast quality

### Improved forecast skill in the Arctic

### Improvement confined to the Arctic



Although not significant, larger ACC in the Arctic region

Reference : ERSST over seas + GHCN over land except poleward of 60° GISTEMP

### Conclusions

### **5-member Sea Ice Reconstruction:**

• Too much sea ice in the central Arctic, too few in the Chucki and East Siberian Seas

Reasonable agreement of the Arctic sea ice interannual variability with NSIDC and HadISST

### Climate predictions initialized from this 5-member reconstruction:

• The spread between members is larger for sea ice variables, thus more representative of the forecast error

• Although the differences are not significant, the ACC is increased for Arctic sea ice area and 2m temperature

• The increase in ACC for 2m temperature is confined to the Arctic

### Nothing significant but improvement all over the Arctic

### References :

Guemas V., Doblas-Reyes F., Mogensen K., Tang Y., Keeley S., 2013, Ensemble of sea ice initial conditions for interannual climate predictions, submitted to Climate Dynamics.

Chevallier M., Salas-Mélia D., 2011, The role of sea ice thickness distribution in the arctic sea ice potential predictability: a diagnostic approach with a coupled GCM. J Clim 25:3025-3038, DOI 10.1175/JCLI-D-11-00209.1.

Blanchard-Wrigglesworth E., Armour K.C., Bitz C.M., DeWeaver E., 2011a, Persistence and Inherent Predictability of Arctic Sea Ice in a GCM Ensemble and Observations. J Clim 24:231–250.

Blanchard-Wrigglesworth E., Bitz C.M., Holland M.M., 2011b, Influence of initial conditions and climate forcing on predicting Arctic sea ice. Geophys. Res. Let. 38(L18503), DOI 10.1029/2011GL048807.